Best's State Rate Filings®

Solution for Actuaries, Analysts, Consultants, Underwriters, Market Researchers and Product Managers/Developers

Access millions of complete rate, rule and form filings for property/casualty and life/health lines on our revamped, mobile-friendly website.



Monitor approved, pending, rejected or withdrawn filings, plus loss cost information and new programs.



Access standardized policy forms from national insurance advisory and statistical organizations.



Track companies by states or lines of business, and receive customized notifications when filings are submitted or approved.

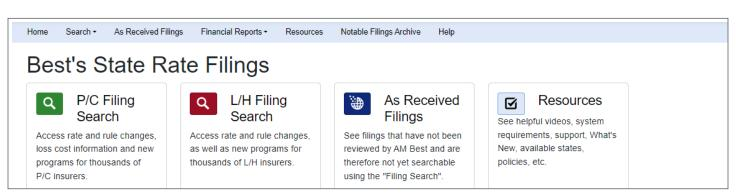




Export key data from filings, including disposition data and market share information.



Streamline your insurance pricing and product management strategy.



▲ Readily find P/C and L/H insurers and their rate, rule and form filings.

Your purchase includes:

Filings:

- Online database with policy filings for property/casualty (all states plus DC) and life/health (46 states plus DC) insurers
- · Approximately 30,000 new filings per month
- Complete P/C filing PDFs dating back to 2008
- Filings as received from state insurance departments
- SERFFSM filing descriptions

Reports:

- Market share reports detailing one-year premiums and loss data
- Financial reports on loss reserves and expenses

Search Features:

- · Search within and across states based on:
 - Commercial/personal line or program
 - More than 250 types and subtypes of L/H insurance
 - Filing or SERFF number, effective or disposition date, overall effect percentage, loss cost multiplier

- Company, group or agency/organization name; NAIC, FEIN and AMB company numbers
- Keywords or phrases within the filing
- Text within the filing summary
- · Search results exportable to Microsoft® Excel® or PDF
- Best's Credit Ratings, market share and company rank information included in search results
- Option to save search criteria

Plus:

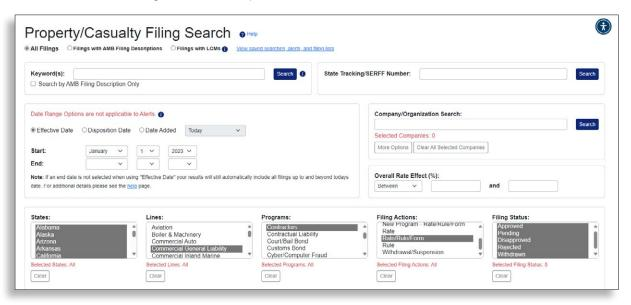
- Email alerts for filing changes by state, line, filing action, company, program, overall rate effect and keyword
- Standardized policy forms from national insurance advisory and statistical organizations
- One-year subscription to Best's Review® magazine online and the BestDay® insurance news email
- Group License Management Tool to give you full control over your registered products, allowing you to manage users and license seats under a shared registration number for multi-user or unlimited purchases

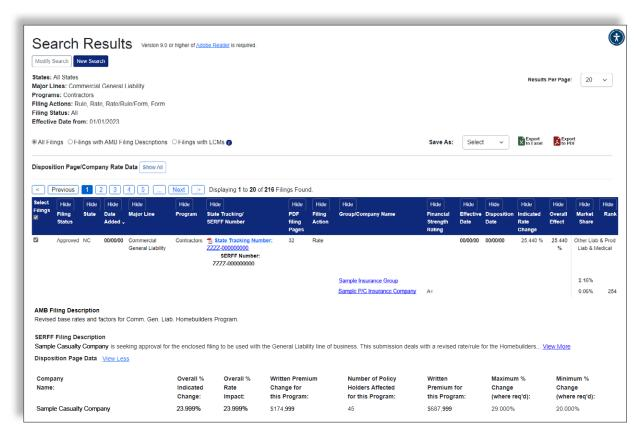
SERFF is a registered service mark of the National Association of Insurance Commissioners. Microsoft and Excel are either registered trademarks or trademarks of Microsoft Corporation in the United States and/or other countries.



Search Millions of Property/Casualty Filings in Seconds

▼ Uncover US P/C filings for all states plus DC.



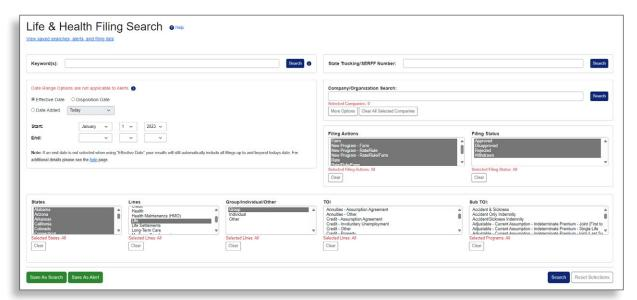


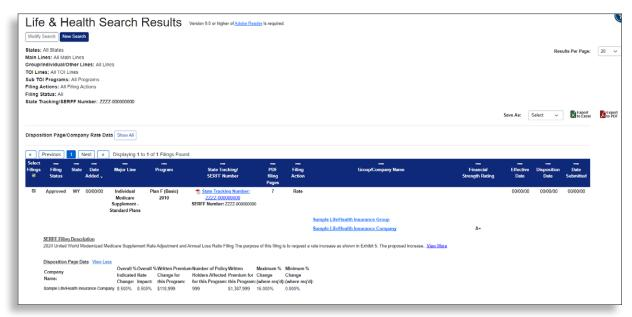
▲ P/C search results include details such as filing status, market share and rank, with a link to a PDF of the complete filing.



New: Life/Health Filings Now Included with Your Purchase

▼ Find US L/H filings for 46 states plus DC.





▲ Examine details of rate, rule and form filings to track company and industry changes.



Financial Reports Add Value

▼ The market share reports show the top writers in the state and line of business you choose (shown).

Data Year: 2023												
State/Territory: New Jersey												
Line of Business: Homeowners Mult Peril	Direct Premiums Written (\$000)	Direct Premiums Earned (\$000)	Dividends to Policyholders	Direct Losses Paid (\$000)	Direct Losses Incurred (\$000)	Paid Loss Ratio (%)	Incurred Loss Ratio (%)		Combined Ratio	Overall Rank (DPW)		Market Share (DPW) (%)
AMB # Company Name												
000000 Sample Insurance Group (G)	436,698	403,210	19,360	246,629	269,445	60.94	63.05	66.55	97.79	1	0	10.78
000000 Sample Insurance Group 2 (G)	419,531	418,428	0	237,650	261,985	56.99	60.01	62.19	89.14	2	0	10.33
000000 Sample Group (G)	381,411	366,605	0	223,705	239,346	60.26	64.86	65.11	95.33	3	0	9.27
000000 Sample Group 2 (G)	267,989	258,014	0	152,335	151,874	58.14	59.34	58.80	90.30	4	0	6.62
000000 Sample Mutual Insurance Company (G)	242,627	241,194	0	111,223	112,461	45.17	45.90	46.13	72.49	5	0	5.66
000000 Selection Total	1,748,256	1,687,451	19,360	971,742	1,035,112	56.30	58.63	59.76	89.06	0	0	47.19
099200 Total US PC Industry (T)	3,704,874	3,556,755	27,333	2,039,276	2,128,274	57.34	59.84	60.30	87.58	0	0	100.00
099006 Total US PC Direct (T)	2,272,522	2,195,665	27,333	1,256,509	1,357,861	57.23	61.84	62.62	87.09	0	0	61.34
099001 Total US PC Stock (T)	1,973,596	1,880,641	19,060	1,070,277	1,129,077	56.91	60.04	60.65	86.98	0	0	53.27
099005 Total US PC Agency (T)	1,432,352	1,361,090	0	782,767	770,413	57.51	56.60	56.60	88.69	0	0	38.66
099002 Total US PC Mutual (T)	1,240,605	1,198,086	3,451	702,176	721,983	58.61	60.26	60.44	90.58	0	0	33.49
099008 Total US P & C State Agency Writers (T)	723,237	679,324	0	382,028	390,130	56.24	57.43	57.43	90.67	0	0	19.52
099007 Total US P & C Nat'l Agency Writers (T)	709,115	681,766	0	400,739	380,283	58.78	55.78	55.78	86.97	0	0	19.14
099004 Total US PC Reciprocal (T)	444,335	437,332	4,822	242,284	249,463	55.40	57.04	57.68	84.37	0	0	11.99
099015 Total US PC Other Org Type (T)	46,338	40,697	0	24,539	27,751	60.30	68.19	68.19	95.79	0	0	1.25

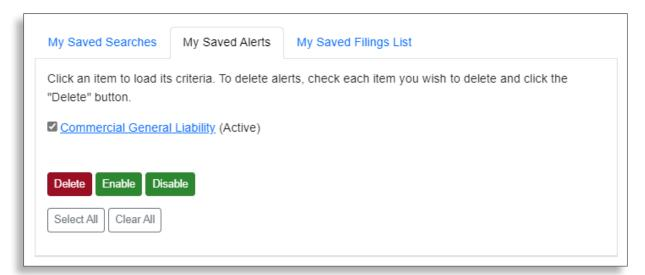
			Line of Busin	ess - State Page (Direct) and IEE (Net)				
000000	Sample Insurance Com	npany					Best's Statement File - P/C, U		
Best's Fin	nancial Strength Rating: A	+					2023	3 Annual Data (\$000	
Direct Un	nderwriting Business - S	tate page Line : All Com	mercial Auto			State Of: Pennsylvania			
			2023	State's % to LOB Grand Total	2022	State's % to LOB Grand Total	2021	State's % to LOB	
Direct pre	emiums written		231,952	35.25	20,792	34.68	193,130	35.0	
Direct pre	emiums earned		218,379	35.39	199,168	34.94	190,634	35.7	
Direct los	sses incurred		172,317	33.63	159,702	33.70	114,886	32.3	
Dir def & cost con exp inc		8,152	38.35	8,263	38.11	5,896	34.1		
Comm &	brok exp		24,039	34.64	23,514	34.72	22,426	35.4	
Taxes lice	enses & fees		4,008	32.40	4,351	30.03	4,013	33.9	
Dividend	s to policyholders		0	0.00	0	0.00	0	0.0	
Total U/V	V Deductions *		210,496	31.01	195,731	34.01	147,038	32.1	
Direct Un	derwriting Gain/(Loss) *		8,972	(395.18)	4,724	696.76	43,650	49.7	
* Excludir	ng Other U/W Expenses								

▲ The standard reports offer details on loss reserves and expenses (shown). Reports can be exported to Excel for further analysis.



Save Time with These Customizations

▼ Optimize time and effort by saving shortcuts to frequently performed searches, filings that are important to you and alerts about filing changes.



Setting up alerts, for example, will enable mail messages noting that a filing that matches your search term(s) has been added to the database.

From: AM Best State Rate Filings < ratefilings@ambest.com>

Sent: Tuesday, July 30, 2099 2:01 PM

To: Sample Name <<u>samplename@emailaddress.com</u>> **Subject:** Best's State Rate Filings Alert - April 9-13 2099 alert

Listed below are the alerts generated based on your personalized Best's State Rate Filing "My Saved Alerts" settings for:

Alert Name: April 9-13 2099 alert

Please visit Best's State Rate Filings to review or update My Saved Alerts.

See Best's State Rate Filings E-Mail Terms of Use at the bottom of this email.

The following alerts are sorted by State, Major Line, Group and Effective Date:

Alaska

Major Line: Commercial General Liability

Program: Fiduciary Liability Filing Action: Form Filing Status: Approved Group: Sample Group

Company: Sample Insurance Company Effective Date: 00/00/0000

Overall Effect: N/A

State Tracking Number: ZZZZ-000000000 SERFF Number: ZZZZ-00000000

AMB Filing Description: AMB Filing Descriptions are included for Notable Filings only, please refer to the Editorial Policy for details.

SERFF Filing Description: We are submitting a new program filing to introduce the Specialty Example Management Liability Package Policy. This is a completely new program and this filing does not replace anything already...

Choose single-user, multi-user or company-wide access. Individual filings are also available for purchase.

To order: www.ambest.com/sales/staterate

US/Canada: +1 800 424 2378

